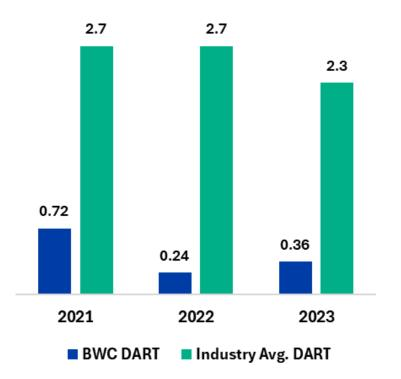
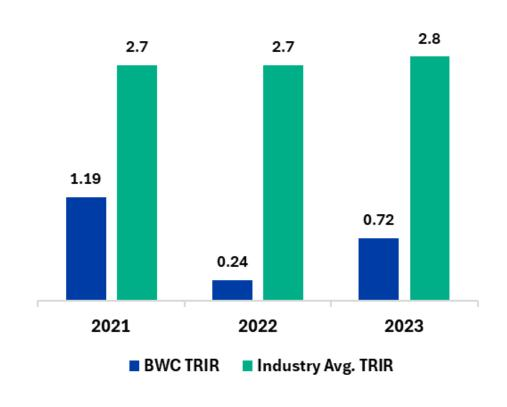
BWC Sustainability and Safety Metrics 2023

Safety

Days Away, Restricted, Transfer Rate (DART) Statistics



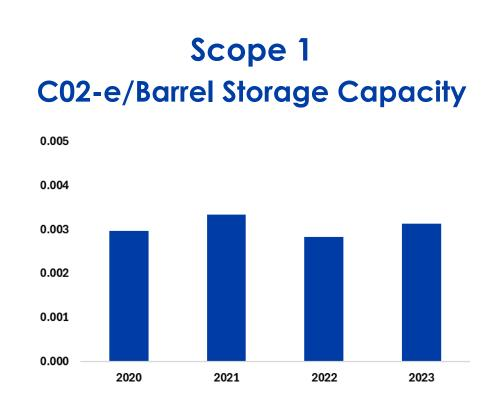
Total Recordable Injury Rate (TRIR) Statistics



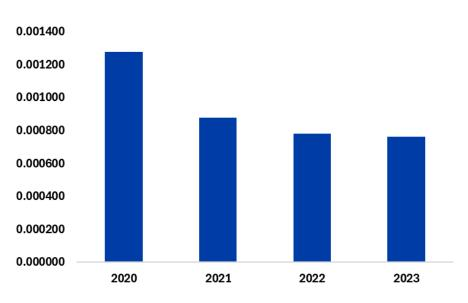
BWC 36 month - calculates performance for year to date for current plus last two calendar years.

Industry average from Bureau of Labor Statistics North American Industry Classification System - Other Warehousing and Storage.

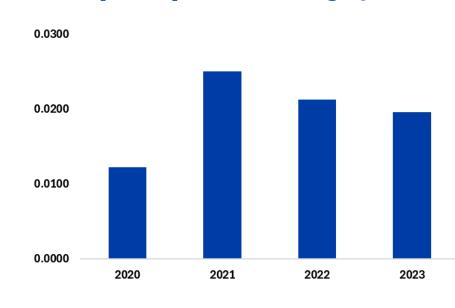
Environmental

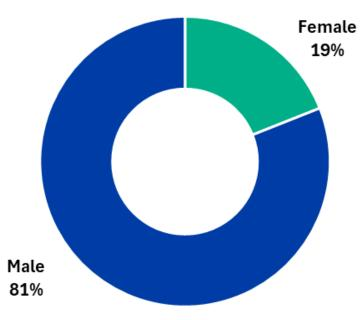


Scope 2 C02-e/Barrel Storage Capacity




Water (CBM)/BBL Throughput











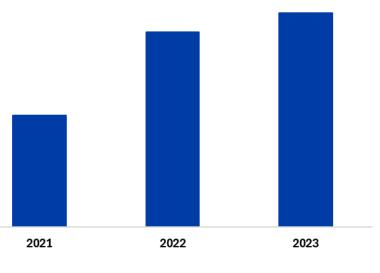
Social

Composition of Workforce (Gender)

Diverse Workforce (Ethnicity)

41.6%

Volunteer Hours/Employee



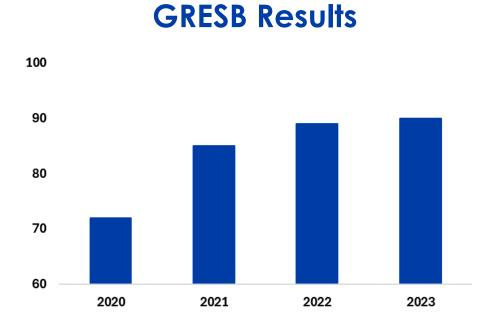
Governance

Number of Significant or **Major Cybersecurity Breaches**



Board Independence

71.4%



Number of Reportable Releases

Number of Permit Violations Resulting in Significant or Major Fines